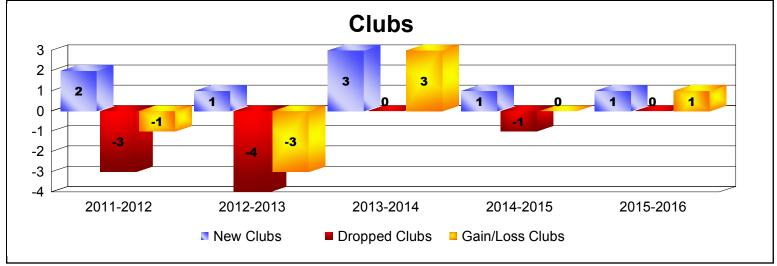
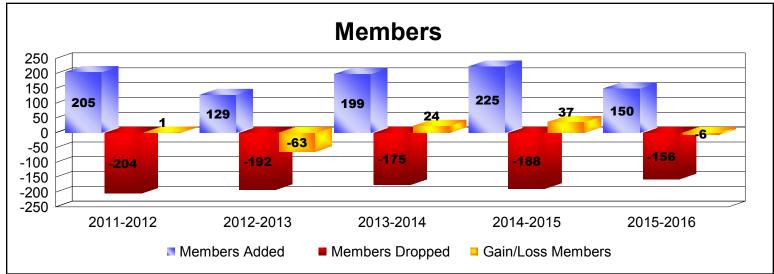
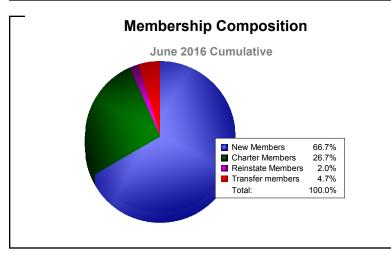
District 34 C

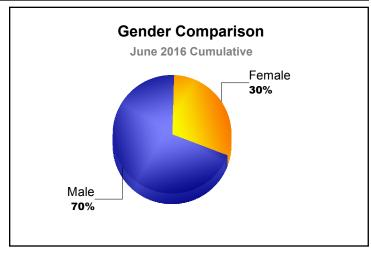
As of June 2016 Cumulative

Year	New Clubs	Dropped Clubs	Gain/ Loss Clubs	New Members	Charter Members	Reinstate Members	Transfer Members	Total Member Added	Total Members Dropped	Gain/ Loss Members
2011-2012	2	-3	-1	84	109	5	7	205	-204	1
2012-2013	1	-4	-3	99	27	2	1	129	-192	-63
2013-2014	3	0	3	122	67	6	4	199	-175	24
2014-2015	1	-1	0	169	40	3	13	225	-188	37
2015-2016	1	0	1	100	40	3	7	150	-156	-6
Average	2	-2	0	115	57	4	6	182	-183	-1









MBR0065 Page 1 of 1 9/15/2016 10:44:34AM